

Daily Derivatives & Market Report





CONTENTS

Pg No.	Particulars
3	Market Summary
4	Nifty Futures – Derivatives Snap
5	Activity in Nifty Options
6	What do Nifty Technicals suggest
	Disclaimer



Market Summary

Domestic Indices	Close	Points	% Chg
SENSEX	28240.5	13.91	0.05
NIFTY	8740.95	6.70	0.08
MIDCAP	13285.4	80.05	0.61
SMLCAP	13422.1	143.5	1.08
BSEFMC	8864.3	-9.02	-0.10
AUTO	22147.1	-174.9	-0.78
POWER	2181.3	5.02	0.23
REALTY	1451.8	13.11	0.91
BSE IT	9698.6	63.19	0.66
BANKEX	23137.9	137.2	0.60
OILGAS	13100.5	-16.71	-0.13
METAL	11889.7	-66.65	-0.56

Currency Futures	Close	Pre. Pts	% Chg
23-Feb-16 EUR-INR	72.52	73.12	-0.71
23-Feb-16 USD-INR	67.47	67.67	-0.14
23-Feb-16 GBP-INR	84.24	85.51	-1.49
23-Feb-16 JPY-INR	59.69	59.77	-0.70

Advance/ Decline	Adv	Dec	Un Ch.
NSE	991	633	75
BSE	1637	1183	154

FII/DII Capital Mkt*	Buy	Sell	Net
FII	5124	4770	354
DII	2355	2397	(43)

*NOTE: - FII AND DII data figure is provisional

Market Commentary

Indian benchmark indices ended the range bound day of trade on a flat note with positive bias as investors preferred to stay on the sidelines ahead of the Reserve Bank of India's (RBI's) policy meeting next week. Sentiments got some support with the American industry bodies lauding the Budget, saying Finance Minister Arun Jaitley has done an 'admirable job' in creating a vision that will propel the domestic economy while remaining cognizant about foreign investors eying the Indian market. However, investors remained cautious with the report that India's services languished, with new business orders falling for the third straight month, amid muted inflationary pressure that could offer RBI much room to remain accommodative in its next policy meet next week. The Nikkei India Services Purchasing Managers' Index (PMI), which tracks services sector companies on a monthly basis, came in at 48.7 in January, from 46.8 in December 2016. A reading above 50 indicates expansion while any score below the mark denotes contraction. Meanwhile. shares of public sector undertaking (PSU) banks extended their rally for the third straight trading sessions post Budget. Around six PSU banks, including Bank of Baroda, Bank of India, IDBI Bank, Indian Bank, Union Bank of India and Vijaya Bank have hit their respective 52-week highs on the in other wise range-bound market.

On the global front, Asian equity markets ended mostly in green on Friday, with Japanese shares closing higher after the yen weakened and the Nikkei survey showed that Japan's services sector continued to expand in January, although at a slower pace, with a PMI score of 51.9. However, Chinese stocks slumped after Beijing unexpectedly raised short-term interest rates, adding to growing concerns about US President's Donald Trump's aggressive policies.

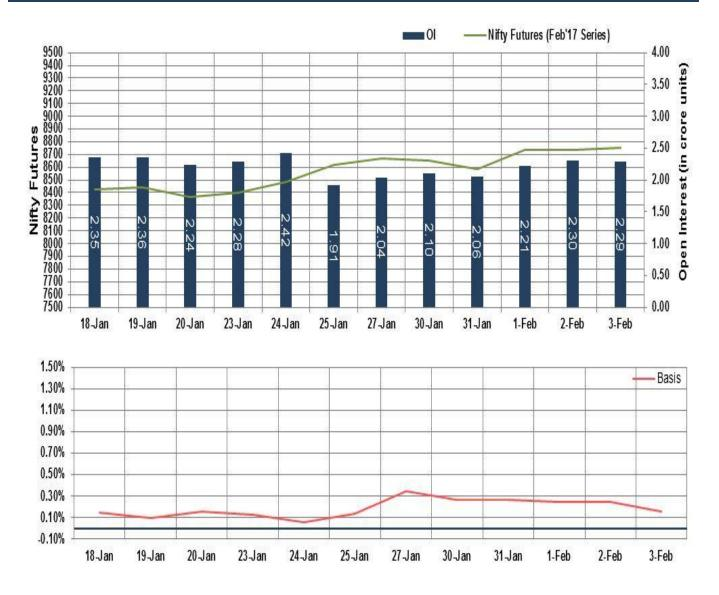
Market Turnover & FII Derivative Data

Market TO	Current	Previous	Net%
BSE CASH	3524	3836	(8)
NSE CASH	26736	26848	(0)
NSE FO	271092	733779	(63)

FII Derivatives	Buy	Sell	Net
Ind. Futures	1665	1940	(275)
Ind. Options	27899	29221	(1321)
Stk. Futures	8439	8498	(59)
Stk. Options	4586	4491	95

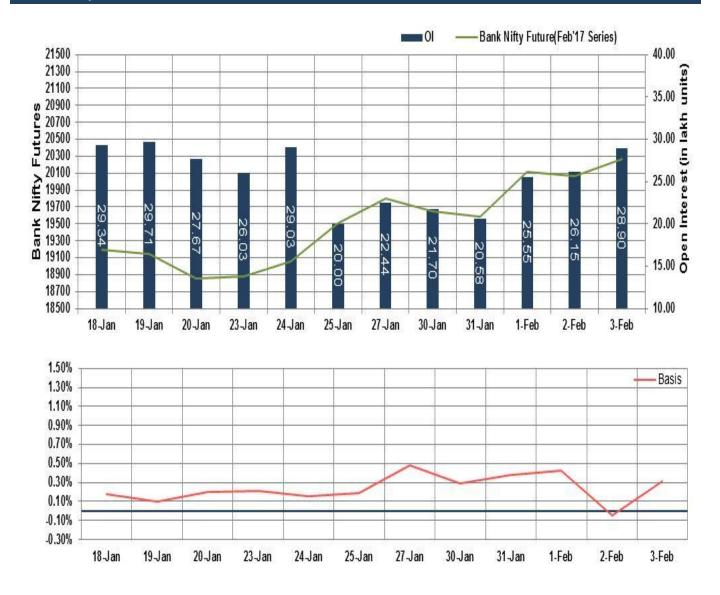


Nifty Futures



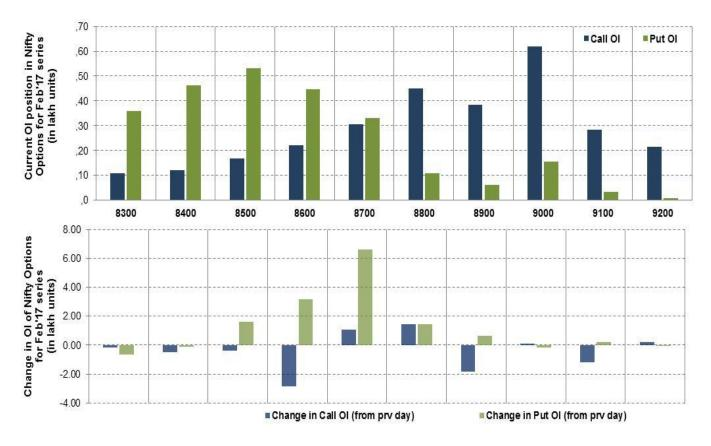


Bank Nifty Futures





Nifty Options



Note – Change in OI of Nifty Options refers to change from previous trading day Source-NSE, SIHL Derivatives Research (Institutional Equities)

- → Among Nifty calls 9,000 SP from the Feb month expiry was the most active call with an addition of 0.01 million in open interest.
- → Among Nifty puts, 8,500 SP from the Feb month expiry was the most active put with an addition of 0.16 million open interests.
- → The maximum OI outstanding for Calls was at 9,000 SP (6.19mn) and that for Puts was at 8,500 SP (5.30mn).



Nifty Technicals & Indices Levels



Nifty Cash prices have settled at 8740.95 up by 0.08% from its previous close. On the upper side likely to extend their gain further till 8800 and 8850 levels, lower side it have an intraday support of 8700 break below it has next support of 8650 and 8600 levels. Intraday traders should be cautious and take position accordingly.

Source-Spider, SIHL Research (Institutional Equities)

Pivot	CMP	R2	R1	Pivot	S1	S2
Nifty	8741	8772.8	8756.9	8732	8716.4	8691.8
Sensex	28241	28369.5	28305.0	28216	28151.6	28062.7
Nifty Futures	8754	8786.5	8770.4	8748	8731.8	8709.2
Bank Nifty	20197	20365.2	20281.0	20145	20061.3	19925.8
CNX IT	10026	10177.9	10101.9	9983	9906.7	9787.6



Fresh Longs ↑ Open Interest ↑ Price								
Script	Prev. OI	Cur. OI	% Chg. Ol	LTP	Price % Chg			
TORNTPHARM	264,000	349,200	32.27	1310.55	1.83			
CEATLTD	1,867,600	2,235,800	19.72	1188.45	0.31			
GRANULES	8,990,000	10,660,000	18.58	128.65	10.38			
CIPLA	5,950,000	6,896,000	15.90	610.75	4.10			
Short-Covering + Open Interest	Price							
Script	Prev. OI	Cur. OI	% Chg. Ol	LTP	Price % Chg			
JPASSOCIAT	180,268,000	170,408,000	-5.47	13.10	1.16			
SIEMENS	924,000	872,000	-5.63	1192.95	1.85			
JINDALSTEL	47,322,000	44,037,000	-6.94	91.40	6.22			
SUNTV	9,138,000	8,452,000	-7.51	678.70	22.74			
Fresh Shorts ↑ Open Interest ↓ P								
Script	Prev. OI	Cur. OI	% Chg. Ol	LTP	Price % Chg			
MRF	33,735	39,945	18.41	51088.35	-1.20			
JETAIRWAYS	4,607,000	5,310,000	15.26	377.65	-2.28			
ACC	1,297,200	1,445,200	11.41	1423.45	-0.55			
MINDTREE	3,048,000	3,358,800	10.20	461.75	-0.24			
Long Unwinding + Open Interest	Long Unwinding + Open Interest + Price							
Script	Prev. OI	Cur. OI	% Chg. Ol	LTP	Price % Chg			
JUBLFOOD	2,025,000	1,973,000	-2.57	917.15	-0.53			
HDFC	11,992,000	11,682,000	-2.59	1401.45	-0.23			
HINDPETRO	21,827,400	21,159,600	-3.06	533.55	-0.63			
IBREALEST	31,680,000	30,670,000	-3.19	80.20	-1.66			



Disclaimer:

The Information provided by SMS or in newsletter or in any document has been prepared by Shah Investor's Home Ltd (SIHL). The Information provided by SMS or in newsletter does not constitute an offer or solicitation for the purchase or sale of any financial instrument or as an official confirmation of any transaction. The information contained herein is from publicly available data or other sources believed to be reliable, but we do not represent that it is accurate or complete and it should not be relied on as such. SIHL or any of its affiliates/ group companies shall not be in any way responsible for any loss or damage that may arise to any person from any inadvertent error in the information contained in this report or SMS. This Information provided by SMS, reports or in newsletter is provided for assistance only and is not intended to be and must not alone be taken as the basis for an investment decision. The user assumes the entire risk of any use made of this information. Each recipient of this Information provided by SMS, report or in newsletter should make such investigation as it deems necessary to arrive at an independent evaluation of an investment in the securities of companies referred to in this information provided by SMS, report or in newsletter should make such investigation provided by SMS, report or in newsletter should make such investigation provided by SMS, report or in newsletter should make such investigation provided by SMS, report or in newsletter should make such investigation provided by SMS, report or in newsletter should make such investigation provided by SMS, report or views expressed involved), and should consult his own advisors to determine the merits and risks of such investment. The investment discussed or views expressed may not be suitable for all investors. This information is strictly confidential and is being furnished to you solely for your information.

The information should not be reproduced or redistributed or passed on directly or indirectly in any form to any other person or published, copied, in whole or in part, for any purpose. The information provided by report or SMS is not directed or intended for distribution to, or use by, any person or entity who is a citizen or resident of or located in any locality, state, country or other jurisdiction, where such distribution, publication, availability or use would be contrary to law, regulation or which would subject SIHL and affiliates/ group companies to any registration or licensing requirements within such jurisdiction. The distribution provided by SMS or in newsletter in certain jurisdictions may be restricted by law, and persons in whose possession this Information provided by SMS, report or in newsletter comes, should inform themselves about and observe, any such restrictions. The information given or Information provided by SMS, report or in newsletter is as of the date of the issue date of report or the date on which SMS provided and there can be no assurance that future results or events will be consistent with this information. This information is subject to change without any prior notice. SIHL reserves the right to make modifications and alterations to this statement as may be required from time to time. However, SIHL is under no obligation to update or keep the information current.

Nevertheless, SIHL is committed to providing independent and transparent recommendation to its client and would be happy to provide any information in response to specific client queries. Neither SIHL nor any of its affiliates, group companies, directors, employees, agents or representatives shall be liable for any damages whether direct, indirect, special or consequential including lost revenue or lost profits that may arise from or in connection with the use of the information. Past performance is not necessarily a guide to future performance. The disclosures of interest statements incorporated in the Information provided by SMS, report or in newsletter are provided solely to enhance the transparency and should not be treated as endorsement of the views expressed in the report. The analyst for this report certifies that all of the views expressed in this report accurately reflect his or her personal views about the subject company or companies and its or their securities, and no part of his or her compensation was, is or will be, directly or indirectly related to specific recommendations or views expressed in this report.

About Us:

Shah Investor's Home Ltd (SIHL) is an ISO 9001:2008 Certified financial Services Company established in 1994 at Ahmadabad, Gujarat. Customer satisfaction is guaranteed through our diversified product portfolio, professional management and customer first attitude. SIHL was the first broking house in Gujarat with membership in National Securities Depository Ltd (NSDL) and was the first broking name providing services in NSE F&O in Ahmedabad. Today, SIHL ranks among the top most players in Gujarat in retail stock broking area with 45 branches, 350 franchisee across India and providing service to more than 1,25,000 clients.